NB Private Equity Partners Limited

Investing in private companies to generate long-term growth

Overview

NB Private Equity Partners (NBPE) is a London listed investment company focused on generating attractive long term returns by investing in a portfolio of direct investments in private companies, all hand selected by Neuberger Berman's team of experts.

- · Invests alongside top tier private equity managers, in their core areas of expertise
- · Primarily invested in the US, the largest and deepest private equity market
- A focus on companies that are expected to benefit from long term structural growth trends underpinned by a highly selective and responsible investment approach
- Leverages the strength of Neuberger Berman's platform, relationships, deal flow and expertise to access the most attractive investment opportunities

\$27.15 / £22.24

NAV per share at 30 Sep 2023

3.1%

LTM NAV TR

\$0.94 / 4.9%

Annualised Dividends per Share / Dividend yield¹

Overview

Seek the best investments available, from premier private equity firms, in their core areas of expertise

88

Portfolio companies; 8 other investments

Portfolio - \$1.4bn of value

85%

Fair value of top 50 companies

53

Private equity managers invested alongside

Performance Highlights

Performance

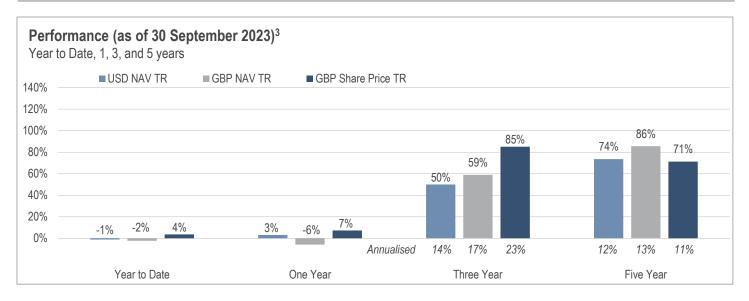
- 3.1% LTM USD NAV total return

2023 Realisations

- \$148 million of total cash proceeds, of which \$70 million was received in 2023 YTD²
- \$78 million expected from the full sales of FV Hospital,
 Accedian, and Melissa & Doug (fka branded toy company);
 Petsmart partial sale; and full and partial sales of stock²

Strong liquidity position and investment level

- \$283m of available liquidity
- 108% investment level as a % of NAV



Investment Approach: Investing Alongside Top Tier Private Equity Managers

Advantages of NB Private Equity's Investment Approach

- Diversified across sector, manager, and company size
- Focus on the best opportunities control the investment decision
- ESG Due Diligence both manager and company-level assessment
- Dynamic can respond to market conditions
- Fee efficiency single layer of fees

Key Themes

Building a portfolio of companies that are expected to benefit from long term growth trends

NB Private Equity invests in companies that are expected to benefit from key themes, positioning the portfolio for a range of possible macro-economic conditions with a demonstrated ability to perform well in a challenging environment

Long-term Secular Growth Trends

• Target higher growth rates due to long-term trends/ behaviour changes

Businesses with Low Cyclicality

· Characterised by more defensive sectors or end-markets

Key Sectors

Technology

- Significant exposure to software / security
- Diversified end markets / applications
- Mission-critical applications and sticky customer bases

Industrial Technology

 Broader tech applications including automation, distribution and fulfilment, and optics / sensing technology

Consumer/E-commerce

- Emphasis on e-commerce delivery / models
- Companies with value-add products / services with limited cyclicality and strong brands and competitive positions

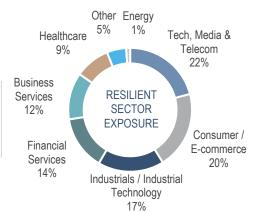
Financial and Business Services

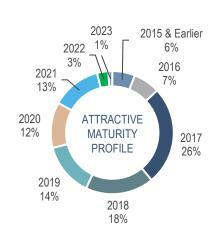
- Differentiated, technology integrated businesses
- · Sticky and diverse customer bases

Portfolio Overview

Investing in buyout investments, with a strong bias towards the US and a focus on resilient sectors







New Investments During 2023

\$20 million invested in 2023, including equity follow-ons in Solenis and Renaissance Learning to support M&A



Announced Realisations During 2023

- \$148 million of total cash proceeds, of which \$70 million was received in 2023 YTD1
- \$78 million expected from the full sales of FV Hospital, Accedian, and Melissa & Doug (fka branded toy company); Petsmart partial sale; and full and partial sales of stock²
- Realisations to date driven by full and partial sales, proceeds from the sale of public stock, partial liquidity events and realisations from legacy debt positions









Top 10 Company Spotlight – 34% of Fair Value

Company	Investment Year	Description	Industry	Value (\$ in mn)	% of Fair Value	
///ACTION	2020	European discount retailer Consumer		\$74.6	5.5%	
osaic	2019	Independent network of wealth management firms Financial Services		\$56.5	4.1%	
USI	2017	Insurance brokerage and consulting services	Financial Services	\$54.0	4.0%	
CONSTELLATION	2019	Provider of vehicle remarketing services	Business Services	\$47.9	3.5%	
♦ SOLe∩IS	2021	Specialty chemicals and services provider	Industrials	\$47.2	3.5%	
FORTN	2017	Systems and solutions utilised in distribution centres	Industrials	\$39.7	2.9%	
COTIVITI	2018	Payment accuracy and clinical software solutions for the healthcare industry	Healthcare	\$37.1	2.7%	
AutoStore OB: AU	TO 2019	Leading provider of automation technology	Industrials	\$35.1	2.6%	
Business Services Company*	2017	Business services company	Business Services	\$33.4	2.4%	
BeyondTrust	2018	Cyber security and secure access solutions	Technology / IT	\$32.7	2.4%	
Total Top 10 Investments				\$458.2	33.6%	

Note: numbers may not sum due to rounding.

Note: The investments discussed do not represent all past investments. It should not be assumed that an investment listed was or will be profitable. The information supplied about the investment is intended to show investment process and not performance.

^{\$70} million received during 2023, of which \$20 million was attributable to announced sales in 2022, but received in 2023.

Pending realisations are subject to customary closing conditions. No assurances can be given the transactions ultimately close.

NBPE's Manager: Neuberger Berman

NBPE's Approach Leverages the Strength of the Neuberger Berman **Platform**

Managing \$120 billion in Private Equity and Decades of Experience

25+ average years' experience for senior investment professionals and 35 years in private equity

Deep Resources

300+ team members leveraging the broader Neuberger Berman platform¹

Industry Renowned

A leading global private equity manager²



ESG Integrated

☆☆☆☆ rating by UN PRI for private equity ESG Integration³



Ordinary Shares Key Facts	30 September 2023
Net Assets (\$ in millions)	\$1,262.9
NAV per Share (USD / GBP)	\$27.15 / £22.24
Share Price	£15.82
Discount	(28.9%)
Annualised Dividend Yield on Share Price***	4.9%
Management Fee	1.5%
Performance Fee	7.5%; above a 7.5% hurdle
Ongoing Charges Ratio****	1.9%
Index	FTSE 250
Ticker	NBPE
Class A Shares Outstanding	46,512,606
ISIN	GG00B1ZBD492

How to Invest

An investment in NBPE can be made by buying ordinary shares through a broker or financial intermediary.

Ticker: NRPF

HOROL NOI L			
Board of Directors	Investment Manager		
William Maltby (Chairman)	NB Alternatives Advisers LLC		
Trudi Clark	325 N. St. Paul Street Suite 490		
John Falla	Dallas, TX 75201		
Louisa Symington-Mills	Email: IR_NBPE@nb.com		
Wilken Von Hodenberg	Tel: +1.214.647.9593		
Pawan Dhir			

\$ in millions	(Unaudited)	(Unaudited)
Direct Equity Investments	\$1,263.7	\$1,308.0
Income Investments	\$93.7	\$95.1
Total Investments*	\$1,365.0	\$1,410.9
Investment level	108%	109%
Cash / Liquid Investments	73.2	66.6
Credit Facility Drawn	(90.0)	(90.0)
ZDPs	(76.2)	(78.8)
Other	(9.1)	(9.5)
Net Asset Value	\$1,262.9	\$1,299.1
NAV per Share (\$)	\$27.15	\$27.93
NAV per Share (£)	£22.24	£22.04
Dividends Accrued/Paid in Period (\$)	\$43.8	\$43.8
Commitment Coverage**:		
Available Liquidity	\$283.2	\$276.6
Adjusted Unfunded Commitments	\$44.2	\$44.2
Adjusted Commitment Coverage	641%	626%

30 September

2023

31 August

2023

Summary Balance Sheet

ZDP Shares Key Facts	
Capital Entitlement	130.63p
Maturity	30 October 2024
GRY at Issuance	4.25%
Ticker	NBPS
ISIN	GG00BD96PR19
SEDOL	BD96PR1

More Information

Website: www.nbprivateequitypartners.com

Email: IR_NBPE@nb.com

Board of Directors	Investment Manager	Corporate Broker	Corporate Broker	Marketing Advisory
William Maltby (Chairman)	NB Alternatives Advisers LLC	Jefferies International Limited	Stifel Nicolaus Europe Limited	Kepler Partners
Trudi Clark	325 N. St. Paul Street Suite 4900	100 Bishopsgate	150 Cheapside	70 Conduit St.
John Falla	Dallas, TX 75201	London, EC2N 4JL	London, EC2V 6ET	London, W1S 2GF
Louisa Symington-Mills	Email: IR_NBPE@nb.com	Tel: +44 (0) 20 7029 8766	Tel: +44 (0) 20 7710 7600	Tel: +44 (0) 20 3384 8796
Wilken Von Hodenberg	Tel: +1.214.647.9593			
Pawan Dhir				

Note: numbers may not sum due to rounding.

^{*}Total Investments include approximately \$7.6 million of fund investments as of 30 September 2023 and \$7.8 million as of 31 August 2023.

^{**}Unfunded commitments are adjusted for amounts the Manager believes are unlikely to be called. As of 30 September 2023 (31 August 2023), unadjusted unfunded commitments were \$85.9 million (\$86.2 million), total private equity exposure was \$1.5 billion (\$1.5 billion), and the unadjusted commitment coverage ratio was 330% (321%). Unfunded amounts are to funds only and exclude direct investments committed to but not yet closed.

^{***}Based on the most recent annualised dividend paid in August 2023 and the closing share price of £15.82 on 30 September 2023.

^{****}Ongoing Charges Ratio as of 31/12/2022

FOOTNOTES TO PAGE 1

- Based on the most recent annualised dividend paid in August 2023 and the closing share price of £15.82 on 30 September 2023.
- 2. \$70 million received during 2023, of which \$20 million was attributable to announced sales in 2022 but received in 2023. Pending realisations are subject to customary closing conditions. No assurances can be given the transactions ultimately close.
- 3. All performance figures assume re-investment of dividends on the ex-dividend date and reflect cumulative returns over the relevant time periods shown. Three-year and five-year annualised returns are presented below the bars for USD NAV, GBP NAV, and GBP Share Price Total Returns.

FOOTNOTES TO PREVIOUS PAGE

- Subject to Neuberger Berman's policies and procedures, including certain information barriers within Neuberger Berman that are designed to prevent the misuse by Neuberger Berman and its
 personnel of material information regarding issuers of securities that has not been publicly disseminated.
- 2. The Asset Management Awards' judging is undertaken by a group of judges with expertise across the UK institutional and retail asset management spaces. Each judge reviews submitted entry material and then scores the entries out of a total of score of 10 providing their reasoning as to why they have submitted that score. Two judges analyze each category and the firm with the highest overall score wins that category. Votes are verified by Insurance Asset Management's editorial team. NB Private Equity did not pay a fee to participate. Awards and ratings referenced do not reflect the experiences of any Neuberger Berman client and readers should not view such information as representative of any particular client's experience or assume that they will have a similar investment experience as any previous or existing client. Awards and ratings are not indicative of the past or future performance of any Neuberger Berman product or service.
- 3. For illustrative and discussion purposes only. PRI grades are based on information reported directly by PRI signatories, of which investment managers totaled 3,404 for 2021, 1,924 for 2020, and 1,119 for 2019. Note that scores for the 2021 reporting cycle cannot be compared to previous years due to the change in PRI assessment methodology. Unlike previous years, the indicator scores are assigned one of five performance bands (from 1 to 5 stars) instead of six performance bands (from A+ to E). All PRI signatories are eligible to participate and must complete a questionnaire to be included. The underlying information submitted by signatories is not audited by the PRI or any other party acting on its behalf. Signatories report on their responsible investment. Signatories' answers are then assessed and results are compiled into an Assessment Report. Neuberger Berman pays a fee to be a member of PRI and the grades are only available to PRI members. Ratings referenced do not reflect the experiences of any Neuberger Berman client and readers should not view such information as representative of any particular client's experience or assume that they will have a similar investment experience as any previous or existing client. Awards and ratings are not indicative of the past or future performance of any Neuberger Berman product or service. Moreover, the underlying information has not been audited by the PRI or any other party acting on its behalf. While every effort has been made to produce a fair representation of performance, no representations or warranties are made as to the accuracy of the information presented, and no responsibility or liability can be accepted for damage caused by use of or reliance on the information contained within this report. Information about PRI grades is sourced entirely from PRI and Neuberger Berman makes no representations, warranties or opinions based on that information.

LEGAL DISCLAIMER

THIS DOCUMENT AND ANY PRESENTATION PREPARED IN CONJUNCTION WITH THIS DOCUMENT (AND ANY ACCOMPANYING DOCUMENTS (THE "INVESTOR MATERIALS") HAVE BEEN PREPARED BY NB PRIVATE EQUITY PARTNERS LIMITED ("NBPE") AND NB ALTERNATIVES ADVISERS LLC (THE "INVESTMENT MANAGER"). NO MEMBER OF THE NEUBERGER BERMAN GROUP NOR ANY OF THEIR RESPECTIVE DIRECTORS, OFFICERS, EMPLOYEES, ADVISORS, REPRESENTATIVES, OR OTHER AGENTS MAKES OR HAS BEEN AUTHORISED TO MAKE ANY REPRESENTATION OR WARRANTIES (EXPRESS OR IMPLIED) IN RELATION TO NBPE OR AS TO THE TRUTH, ACCURACY OR COMPLETENESS OF THE INVESTOR MATERIALS, OR ANY OTHER WRITTEN OR ORAL STATEMENT PROVIDED, OR ANY INFORMATION ON WHICH THE INVESTOR MATERIALS IS BASED (INCLUDING, WITHOUT LIMITATION, INFORMATION OBTAINED FROM THIRD PARTIES) OR ANY OTHER INFORMATION OR REPRESENTATIONS SUPPLIED OR MADE IN CONNECTION WITH THE INVESTOR MATERIALS OR AS TO THE REASONABLENESS OF ANY PROJECTIONS WHICH THE INVESTOR MATERIALS CONTAIN. ALL INVESTMENTS ARE SUBJECT TO RISK. PAST PERFORMANCE IS NOT INDICATIVE OF, OR A GUARANTEE OF, TUTURE PERFORMANCE. PROSPECTIVE INVESTORS ARE ADVISED TO SEEK EXPERT LEGAL, FINANCIAL, TAX AND OTHER PROFESSIONAL ADVICE BEFORE MAKING ANY INVESTMENT DECISION. THE VALUE OF INVESTMENTS MAY FLUCTUATE.

THE AFOREMENTIONED PERSONS DISCLAIM ANY AND ALL RESPONSIBILITY AND LIABILITY WHATSOEVER, WHETHER ARISING IN TORT, CONTRACT OR OTHERWISE, FOR ANY ERRORS, OMISSIONS OR INACCURACIES IN SUCH INFORMATION OR OPINIONS OR FOR ANY LOSS, COST OR DAMAGE SUFFERED OR INCURRED HOWSOEVER ARISING, DIRECTLY OR INDIRECTLY, FROM ANY USE OF THE INVESTOR MATERIALS OR THEIR CONTENTS BY THE RECIPIENT OR ANY OTHER PERSON OR OTHERWISE IN CONNECTION WITH THE INVESTOR MATERIALS. PERSONS RECEIVING OR REVIEWING THE INVESTOR MATERIALS MUST MAKE ALL TRADING AND INVESTMENT DECISIONS IN RELIANCE ON THEIR OWN JUDGEMENT. NO STATEMENT IN THE INVESTOR MATERIALS IS INTENDED TO BE NOR MAY BE CONSTRUED AS A PROFIT FORECAST.

THIS INVESTOR MATERIALS DO NOT CONSTITUTE A PROSPECTUS OR OFFERING MEMORANDUM OR AN OFFER IN RESPECT OF ANY SECURITIES AND ARE NOT INTENDED TO PROVIDE THE BASIS FOR ANY DECISION IN RESPECT OF NBPE OR OTHER EVALUATION OF ANY SECURITIES OF NBPE OR ANY OTHER ENTITY AND SHOULD NOT BE CONSIDERED AS A RECOMMENDATION THAT ANY INVESTOR SHOULD SUBSCRIBE FOR OR PURCHASE ANY SUCH SECURITIES OR ENGAGE IN ANY INVESTMENT ACTIVITY (AS DEFINED IN THE FINANCIAL SERVICES AND MARKETS ACT 2000) IN ANY JURISDICTION NOR SHALL THEY, OR ANY PART OF THEM, OR THE FACT OF THEIR DISTRIBUTION IN ANY MANNER WHATSOEVER FORM THE BASIS OF, OR BE RELIED ON IN CONNECTION WITH, ANY CONTRACT OR INVESTMENT DECISION WHATSOEVER, IN ANY JURISDICTION. NEITHER THE ISSUE OF THE INVESTOR MATERIALS NOR ANY PART OF THEIR CONTENTS CONSTITUTES AN OFFER TO SELL OR INVITATION TO PURCHASE ANY SECURITIES OF NBPE OR ANY OTHER ENTITY OR ANY PERSONS HOLDING SECURITIES OF NBPE AND NO INFORMATION SET OUT IN THE INVESTOR MATERIALS OR REFERRED TO IN OTHER WRITTEN OR ORAL INFORMATION IS INTENDED TO FORM THE BASIS OF ANY CONTRACT OF SALE, INVESTMENT DECISION OR ANY DECISION TO PURCHASE ANY SECURITIES REFERRED TO IN IT. THE INVESTOR MATERIALS ARE NOT FOR RELEASE, PUBLICATION OR DISTRIBUTION (DIRECTLY) OR INDIRECTLY) IN OR INTO THE UNITED STATES, CANADA, AUSTRALIA, JAPAN, THE REPUBLIC OF SOUTH AFRICA OR TO ANY "US PERSON" (AS DEFINED IN REGULATION S UNDER THE US SECURITIES ACT OF 1933, AS AMENDED) OR INTO ANY OTHER JURISDICTION WHERE APPLICABLE LAWS PROHIBIT THEIR RELEASE, DISTRIBUTION OR PUBLICATION.

THE INFORMATION CONTAINED IN THE INVESTOR MATERIALS IS GIVEN AS AT THE DATE OF ITS PUBLICATION (UNLESS OTHERWISE MARKED) AND IS SUBJECT TO UPDATING, REVISION AND AMENDMENT. NO RELIANCE MAY BE PLACED FOR ANY PURPOSE WHATSOEVER ON THE INFORMATION OF OPINIONS CONTAINED IN THE INVESTOR MATERIALS OR ON THEIR COMPLETENESS, ACCURACY OR FAIRNESS. THE CONTENTS OF THE INVESTOR MATERIALS HAVE NOT BEEN APPROVED BY ANY COMPETENT REGULATORY OR SUPERVISORY AUTHORITY. THE INVESTOR MATERIALS ARE NOT INTENDED TO BE COMPLETE OR TO CONSTITUTE ALL OF THE INFORMATION NECESSARY TO ADEQUATELY EVALUATE THE CONSEQUENCES OF INVESTING IN NBPE. THE CONTENTS OF THE INVESTOR MATERIALS HAVE NOT BEEN VERIFIED. NEITHER NBPE NOR NEUBERGER BERMAN GIVES ANY UNDERTAKING TO PROVIDE THE RECIPIENT WITH ACCESS TO ANY ADDITIONAL INFORMATION, OR TO UPDATE THE INVESTOR MATERIALS OR ANY ADDITIONAL INFORMATION, OR TO CORRECT ANY INACCURACIES IN THEM WHICH MAY BECOME APPARENT AND THE DISTRIBUTION OF THE INVESTOR MATERIALS SHALL NOT BE DEEMED TO BE ANY FORM OF COMMITMENT ON THE PART OF NBPE, THE INVESTMENT MANAGER OR NEUBERGER BERMAN TO PROCEED WITH ANY TRANSACTION.

THE INVESTOR MATERIALS MAY CONTAIN CERTAIN FORWARD-LOOKING STATEMENTS. FORWARD-LOOKING STATEMENTS RELATE TO EXPECTATIONS, BELIEFS, PROJECTIONS, FUTURE PLANS AND STRATEGIES, ANTICIPATED EVENTS OR TRENDS AND SIMILAR EXPRESSIONS CONCERNING MATTERS THAT ARE NOT HISTORICAL FACTS. IN SOME CASES, FORWARD-LOOKING STATEMENTS CAN BE IDENTIFIED BY TERMS SUCH AS "ANTICIPATE", BELIEVE", "COULD", "ESTIMATE", "EXPECT", "INTEND", "MAY", "PLAN", "POTENTIAL", "FOTENTIAL", "SHOULD", "WILL", AND "WOULD", OR THE NEGATIVE OF THOSE TERMS OR OTHER COMPARABLE TERMINOLOGY. THE FORWARD-LOOKING STATEMENTS ARE BASED ON NBPE'S AND/OR THE INVESTMENT MANAGER'S BELIEFS, ASSUMPTIONS AND EXPECTATIONS OF FUTURE PERFORMANCE AND MARKET DEVELOPMENTS, TAKING INTO ACCOUNT ALL INFORMATION CURRENTLY AVAILABLE AND ARE INTENDED ONLY TO ILLUSTRATE HYPOTHETICAL RESULTS UNDER THOSE BELIEFS, ASSUMPTIONS AND EXPECTATIONS (NOT ALL OF WHICH WILL BE SPECIFIED HEREIN), NOT ALL RELEVANT EVENTS OR CONDITIONS MAY HAVE BEEN CONSIDERED IN DEVELOPING SUCH BELIEFS, ASSUMPTIONS AND EXPECTATIONS. THESE BELIEFS, ASSUMPTIONS, AND EXPECTATIONS CAN CHANGE AS A RESULT OF MANY POSSIBLE EVENTS OR FACTORS, NOT ALL OF WHICH ARE KNOWN OR ARE WITHIN NBPE'S OR THE INVESTMENT MANAGER'S CONTROL, WHICH MIGHT IMPACT NBPE'S BUSINESS, FINANCIAL CONDITION, LIQUIDITY AND RESULTS OF OPERATIONS, WHICH MAY VARY MATERIALLY FROM THOSE EXPRESSED IN FORWARD-LOOKING STATEMENTS.